

Welcome to Hamburg!

EUROFAMCARE Final Conference Hamburg 18th of November 2005

Family Care of Older People in Europe







The 5th Framework Programme: Quality of Life and Management of Living Resources

Services for Supporting Family Carers of Elderly People in Europe:

Characteristics, Coverage and Usage



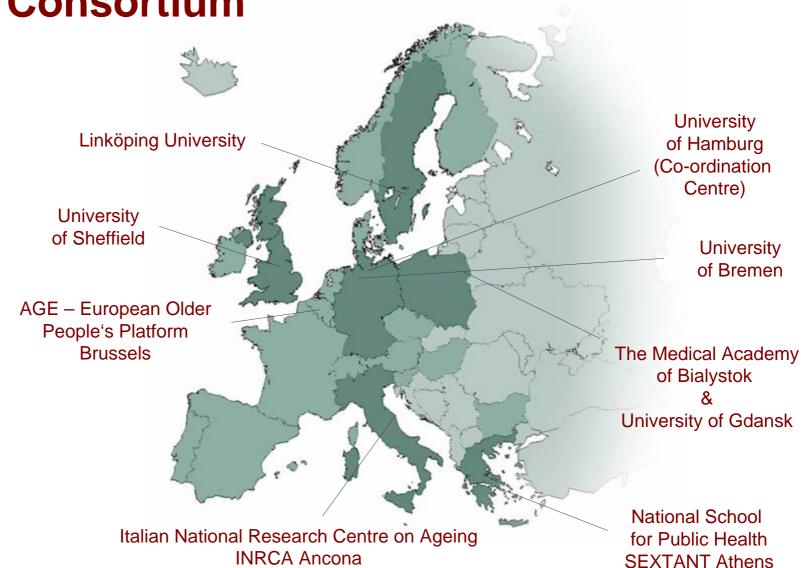
Key Action 6: The Ageing Population and Disabilities 6.5: Health and Social Care Services to older People

Core
Group

Pan-European
Network

EUROFAMCARE

Consortium



National Advisory Groups



International Advisory Board





Services for Family Carers in Europe: Characteristics, Usage, and Acceptability

Giovanni Lamura, Beata Wojszel and Barbro Krevers







Aims and methods

- AIMS of this section of the study:
 - To find determinants of Negative Impact of caring factor
 - To evaluate the influence of using supporting services (in general and different types of services) by Carers/Elders on negative outcomes of caring
- METHOD: multivariate regression analysis (standard; stepwise backward and forward) in overall sample



The procedure

DEPENDENT VARIABLE

NEGATIVE IMPACT OF CARING

INDEPENDENT VARIABLES

MODEL 1

- Older Person's situation
- Carer's situation
- Service (non-) usage

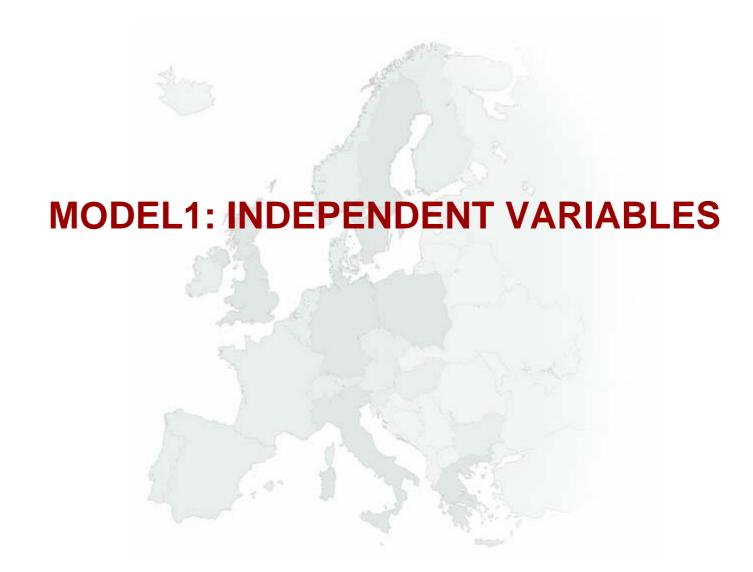
MODEL 2

MODEL 1 + countries of living

MODEL 3

MODEL 2 + usage of different categories of services for carers and elders







Older person's situation

- Demographics (e.g. age)
- Caring needs (e.g. ADL/IADL, behavioural problems)
- Financial situation

Carer's situation

- Demographics (e.g. age, gender, place of living)
- Caring tasks (e.g. average number of hours of care)
- Support network
- Reasons for starting caring
- Positive impact of caring



Service (non-)usage

Use

- Elder's needs covered by formal support
- Total number of services used by Elder/ Carer

Non-usage

- There are services that Carer/Elder need but they have not used them so far
- Carer perceived need for more support

Financial availability

 Help provided (by services/ other organisations) to carer and cared-for person is not too expensive



Model 1

MODEL 1

Dependent variable-

NEGATIVE IMPACT OF CARING

 Total score on 7-Items subscale of the COPE Index

Independent variables

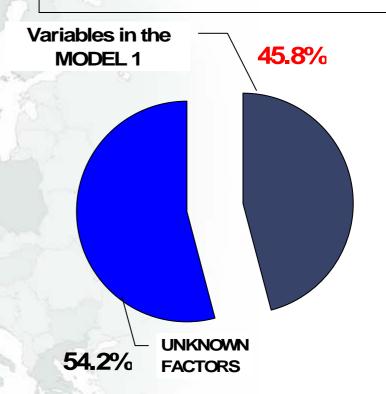
- Older Person's situation
- Carer's situation
- Service (non-) usage

METHOD – standard multivariate regression analysis

RESULTS

- N=3796;
- adjusted R²= 0.4576
- S.E.- 3.3
- F=115.33
- p<0.0001

Percentage of explained variance of Negative Impact of Caring



Model 2 and 3

MODEL 2

Independent variables

MODEL1 + countries of living RESULTS

•adjusted R2= 0.5228

(MODEL 1+ 6.52% of variance)

MODEL 3

Independent variables

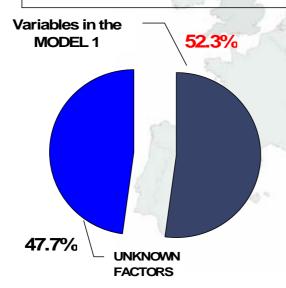
MODEL2 + usage of different categories of services for carers and elders

RESULTS

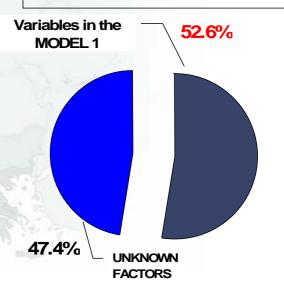
•adjusted R2= 0.5262

(MODEL 2 +0.34% of variance)

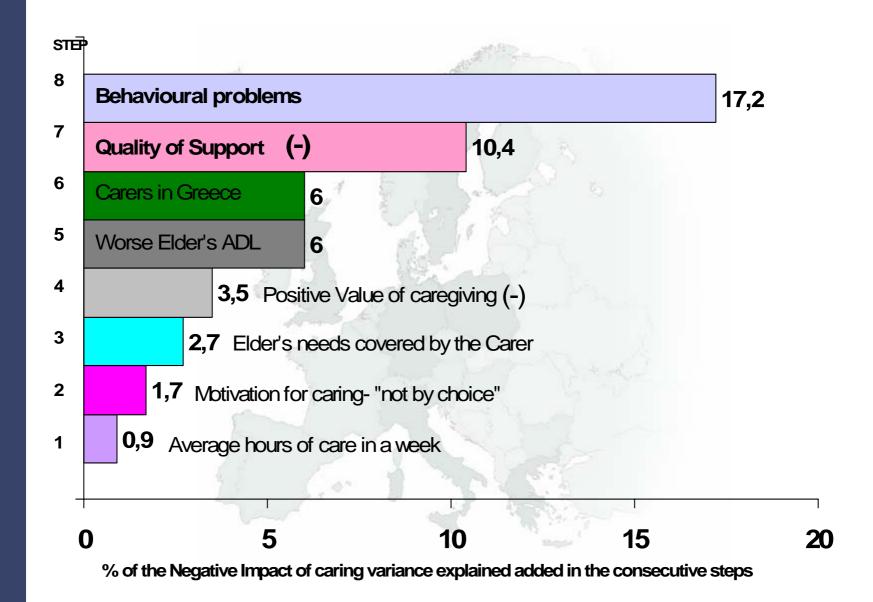
Percentage of explained variance of Negative Impact of Caring



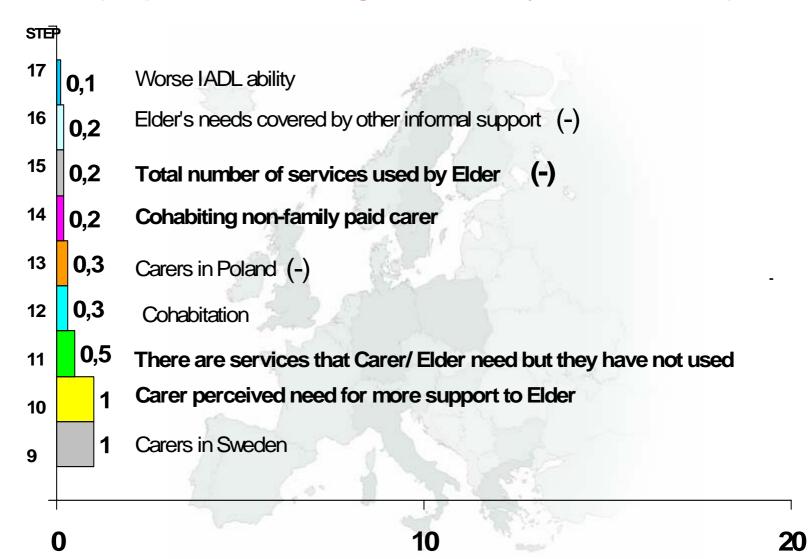
Percentage of explained variance of Negative Impact of Caring



Determinants of Negative Impact of caring (1) (stepwise forward regression analysis – MODEL 3)



Determinants of Negative Impact of caring (2) (stepwise forward regression analysis – MODEL 3)



% of the Negative Impact of caring variance explained added in the consecutive steps



Summary

- Throughout Europe, negative impact of caring on family carers is mostly associated with main characteristics and needs of older person in need of care, the intensity of the caring tasks performed by the carer, the strength of the carer's support network and the type of services used (single country situations may differ).
- The usage of some types of services is significantly connected with a more negative impact of caring, probably explained by the fact that the usage of these services is higher for more frail elderly-carers dyads.
- In further analyses, the findings need to be integrated by those derived from the analysis of the follow-up survey focussing on determinants of change in carers' outcome and service use to produce comprehensible picture and prove the direction of the detected associations.